

HIGH PRODUCTIVITY SWIFT VERTICAL MACHINING CENTER







SVM 4100 · 5100L

The SVM series vertical machining center has been developed to meet the increased demand for the machining of aluminum die castings in the Automotive and IT industries. In addition, it can be used for general-purpose lightduty machining of steel parts. The machine's performance has been optimized to provide shorter cycle times by improving the acceleration/deceleration times of the XYZ axes and spindle, thereby reducing the non-cutting times. In order to design a machine that can handle a wide range of parts, DN Solutions has created a machine with the largest machining envelope in its class, together with many other important features such as thermal displacement correction for the direct-drive spindle and the EZ work.





SVM series is a lightweight cutting optimization product that boasts excellent production performance and provides final production efficiency to customers who process lightweight materials such as aluminum.



NON-CUTTING TIMES HAVE BEEN DRASTICALLY REDUCED TO REALIZE THE HIGHEST PRODUCTIVITY IN ITS CLASS.

- Acceleration/Deceleration rates for the spindle and axis drives have been optimized to ensure high productivity.
- Tool change times (T-T-T and C-T-C) have been improved to reduce the noncutting time between machining operations.

OPTIMIZED MACHINE DESIGN FOR FAST MACHINING OF LIGHTWEIGHT MATERIALS.

• A range of features are available to meet the customers' machining requirements, such as the automatic ATC shutter and programmable coolant nozzles.

SPINDLE RELIABILITY AND THERMAL DISPLACEMENT OPTIMIZATION

- The thermal displacement correction function is applied as standard to optimize machining accuracy and to compensate for temperature variations in the surrounding environment.
- environment.
 DN Solutions's direct connection spindle motor technology is applied to minimize noise and vibration and ensure a high level of reliability over long periods of operation.
- Grease lubrication is used as standard to reduce running costs and provide an 3 eco-friendly operation.

BASIC STRUCTURE

The SVM machine incorporates DN Solutions's traditional C-frame design structure, but has been optimized for higher productivity when undertaking fast and light duty machining operations.

Travel	distance	(X)	κY	Х	Ζ	axis)	

SVM 4100				
X-axis	770 mm	30.3 inch		
Y-axis	410 mm	16.1 inch		
Z-axis	510 mm	20.1 inch		


SVM 5100L

X-axis	1270 mm	50.0 inch
Y-axis	510 mm	20.1 inch
Z-axis	510 mm	20.1 inch



AXIS SYSTEM

Non-cutting times have been drastically reduced by optimizing the acceleration/deceleration rates for the axis feed systems.



SPINDLE

Optimized machine table size and maximum allowable load capacity provide the largest machining area in its class.

Max. spindle speed

12000 r/min

Max. spindle motor power

18.5 kW 24.8 Hp

Max. spindle motor torque

95.5 N · m 70.5 ft-lbs



TABLE

The direct connection type spindle is supplied as standard. The noise and vibration levels are reduced to improve operator comfort.


Table size (A x B)

920 x **410** mm 36.2 x 16.1 inch

1320 x **510** mm 52.0 x 20.1 inch

Max weight on table (W)

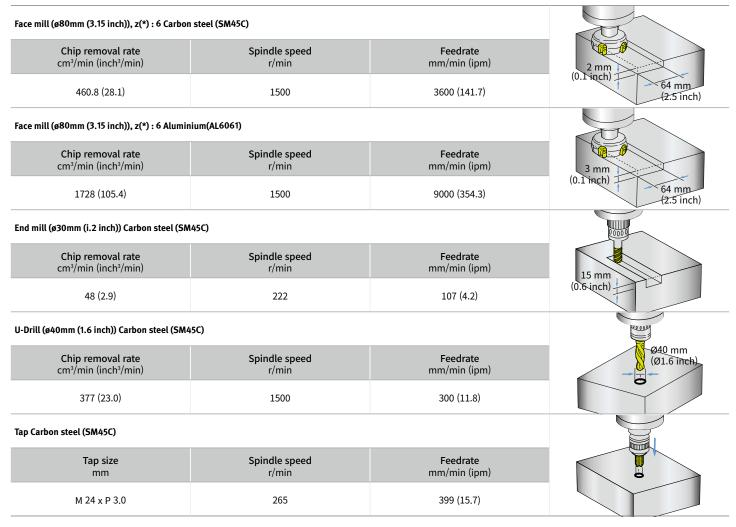
5VM 4100 600 kg 1322.8 lb **800** kg 1763.7 lb



MACHINING PERFORMANCE

The SVM machines have excellent machining capabilities and can handle a full range of operations such as face milling, end milling, U-drilling, and tap machining. Productivity is improved productivity by optimizing non-cutting time.

Cutting performance



* The results, indicated in this catalogue are provided as an example only. They may not always be obtained due to

differences in cutting environmental conditions. * number of teeth

High productivity

A total of 117 M3 tap processing and POCKET internal end mill finishing: Tool change 8 times during processing



Cutting time

Reduced by SVM 4100 5min. 54sec. (D300 CNC)

* The results, indicated in this catalogue are provided as an example only. They may not always be obtained due to differences in cutting environmental conditions.

Mobile phone bracket (Company K)_7 tool changes during processing





%

1min. 25sec. (D300 CNC) SVM 4100

Reduced by 9 %



TOOL CHANGE SYSTEM

In order to reduce the non-cutting time between machining operations, the tool change time has been optimized compared to similar models.

Tool to tool time

1.3 S

Chip to chip* time

3.3 S

* The Chip-to-Chip time has been tested in accordance with DN Solutions's strict testing procedures, but may vary depending on different operating conditions.



MAGAZINE

Tool storage capacity

30 ea



Brush (std.)

A barrier brush is used to prevent chip ingress into ATC area during machining.

ATC shutter

An ATC shutter door can be specified instead of the brush to provide a higher level of protection from chip ingression.



STANDARD | OPTIONAL SPECIFICATIONS

Various optional features are available to satisfy customers' specific machining applications.

Description Features			SVM 4100 / SVM 5100L
Spindle	12000 r/min (Unit: kW(Hp), N·m(ft-lbs))	18.5/5.5 kW (24.8/7.4 Hp), 95.9 N.m (70.5 ft-lbs)	•
Magazine	Tool storage capacity	30 ea	•
	BIG PLUS BT40		•
Tool shank type	BIG PLUS CAT40		0
	BIG PLUS DIN40		0
FLOOD + BASE	200L/min (1.1kW)	SVM 4100	•
	0.19MPa, 0.4kW	SVM 5100L	•
FLOOD	0.69MPa, 1.1kW	SVM 5100L	0
		None	•
	TSC	20 bar (1.5kW)	0
		70 bar (5.5 kW)	0
Coolant	PFC (Programmable Flood Coolant)		0
	SHOWER (200 L/min)		0
	FLUSHING		0
	Coolant chiller		0
		Chip pan	•
	Chip conveyor	Hinged type (Left/Right)	0
		Magnetic scraper type (Left/Right)	0
	Chip bucket	0	
Chip disposal	Air blower	0	
	AIR GUN	0	
	Coolant gun	0	
	Mist collector	0	
	Linear scale X / Y / Z axis		0
Precision machining	HSCC (700 block)		•
option	Spindle thermal compensation function	SENSORLESS TYPE	•
		TS27R_Renishaw	0
		ZX Speed_Blum	0
	Automatic tool measurement	OTS_Renishaw	0
		NC4_Renishaw	0
Measurement & Automation	Automatic tool breackage detection		0
		OMP60_Renishaw	0
	Automatic workpiece measurement	TC50_Blum	0
	Automatic front door with safty edge		0
	S-200M4-DS	SVM 4100 / SVM 5100L	0
	S-250M8-DS	SVM 5100L	0
4 axis Rotary table	S-320M8-DS	SVM 5100L	0
	4축 READY	CABLING FOR SERVO/1-PNEUMATIC PIPING	0
	LED LAMP	•	
Accessories	3-COLOR SIGNAL TOWER(LED)	•	
	Auto power off		0
	ANCHORING	SLIDE CLAMP & CHEMINCAL ANCHOR BOLT	0
Customized Special	Automatic tool measurement	LTS_Renishaw	0
Option	Automatic tool breackage detection	MSC/BK9(NEEDLE TYPE ON MAGAZINE)	0

*Please contact DN Solutions to select detail specifications

*When using a semi-synthetic type or synthetic type, contact our sales representative or service center in advance.

• Standard Optional X Not applicable

Fire Safety Precautions There is a high risk of fire when using non-water-soluble cutting fluids, processing flammable materials, neglecting the controlled and careful use of coolants and modifying the machine without the consent of the manufacturer. Always check the SAFETY GUIDELINES carefully before using the machine.

PERIPHERAL EQUIPMENT

Chip conveyor option



Hinged belt



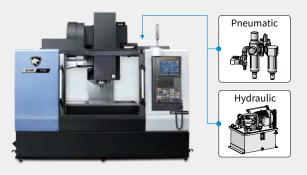
Magnetic scraper




Chip conveyor type	Material	Description
Hinged belt	Steel	Hinged belt chip conveyor, which is most commonly used for steel work [for cleaning chips longer than 30mm(1.2inch)], is available as an option.
Magnetic scraper	Cast Iron	Magnetic scraper type chip conveyor, which is ideal for die-casting work [for cleaning small chips], is available as an option.

Hydraulic / Pneumatic fixture line

The user should prepare pipelines for hydraulic/pneumatic fixtures whose detailed specifications should be determined through discussions with DN Solutions.



4 axis rotary table option



PFC(Programmable flood coolant)

The coolant nozzle direction is controlled by a program. It is adjusted according to the required angle (steps 1 to 15), and it can be used for various tool lengths, thereby improving tool life.



Coolant tank

Coolant chiller

The heat generated by machining operations is circulated by the cutting oil. This heat is therefore transferred to the machine body, workpiece and fixtures, causing thermal deformation, which adversely affects precision. We recommend a coolant chiller that can prevent such temperature rises from occurring and that can minimize thermal deformation is used. This is particularly the case when a water-insoluble coolant or high-pressure coolant system is being used.

Chip bucket Option



Grease lubrication system

The standard grease lubrication system eliminates the need for an oil skimmer and reduces lubrication costs by about 60% compared to oil lubrication.

Yearly maintenance cost

Reduced by Max. 60%



DN SOLUTIONS FANUC i PLUS

DN Solutions Fanuc i Plus is optimized for maximizing customer productivity and convenience.

15 inch screen + new operation panel

DN Solutions Fanuc i Plus' operation panel enhances operating convenience by incorporating common-design buttons and layout, and features the Qwerty keyboard for fast and easy operation.

0 1

*

2

íÍ

DN Solutions Fanuc i Plus

USB & PCMCIA card

OWERTY keyboard

- EZ-guide i standard Ergonimic operator panel
- 2MB Memory

iHMI touchscreen **Option**

iHMI provides an intuitive interface that uses a touchscreen for quick and easy operation.

Range of applications

Providing various applications related to planning, machining, improvement and utility, for customer convenience.

-568.002 568.002 × 468.796 Y 262.708 Z . 8 9 3222

NUMERIC CONTROL SPECIFICATIONS

FANUC

ltem		Specifications	DN Solutions Fanuc i (0i PLUS SVM 4100 / SVM 5100L
	Controlled axes		3 (X,Y,Z)
Controlled axis	Simultaneously controlled axes		3 axis
	Additional controlled Axis	Add 1 Axis (5th Axis)	•
	Fast data server		0
.	Memory card input/output		•
Data input/output	USB memory input/output		•
	Large capacity memory(2GB)*2	Available Option only with 15" Touch LCD (iHMI Only) *2)	0
	Embedded Ethernet		•
Interface function	Fast Ethernet		0
	Enhanced Embedded Ethernet function		•
• ··	DNC operation	Included in RS232C interface.	•
Operation	DNC operation with memory card		•
	Workpiece coordinate system	G52 - G59	•
.	Addition of workpiece coordinate system	G54.1 P1 X 48 (48 pairs)	•
Program input	Tool number command		T4 digits
	Tilted working plane indexing command	G68.2 TWP	0
	Al contour control I	G5.1 Q_, 40 Blocks	X
	Al contour control II	G5.1 Q , 200 Blocks	•
Feed function	AI contour control II	G5.1 Q , 600 Blocks	X
	AI contour control II	G5.1 Q_, 1000 Blocks *1)	X
	High smooth TCP		X
	EZ Guidei (Conversational Programming Solution)		•
Operation guidance function	iHMI with Machining Cycle	Only with 15" Touch LCD standard *2)	Х
function	EZ Operation package	· · · · · · · · · · · · · · · · · · ·	•
Setting and display CNC screen dual display function			•
• • • •	FANUC MTConnect		0
Network	FANUC OPC UA		•
		10.4" color LCD	Х
	Display unit	15" color LCD	Х
		15" color LCD with Touch Panel	•
		640M(256KB)_500 programs	X
		1280M(512KB)_1000 programs	X
Others		2560M(1MB) 1000 programs	Х
		5120M(2MB)_1000 programs	•
	Part program storage size & Number of	10240M(4MB)_1000 programs	X
	registerable programs	20480M(8MB)_1000 programs	Х
		2560M(1MB)_2000 programs	X
		5120M(2MB)_4000 programs	Х
		10240M(4MB)_4000 programs	X
		20480M(8MB) 4000 programs	X

*1) The number of look-ahead blocks may be changed or limited depending on the peripheral device or the configuration of the internal NC system *2) Available Option only with Fanuc i plus iHMI

10

● Standard ○ Optional × N/A ◎ Available Network: FANUC MT Connect and FANUC OPC UA available.

EZ WORK

The software developed by DN Solutions features numerous functions designed for convenience and ease of operation.

EZ work

The EZ work delivers speed and efficiency. This menu-driven innovation not only helps customers reduce setup times, but also simplifies common tasks and procedures, reducing the potential for errors. EZ work reduces operating time, protects machinery, enhances quality and speeds up maintenance interventions.

Conversational convenient function



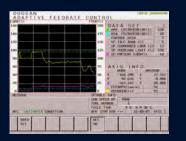
EZ work Main screen

On the operation panel, press the CUSTOM1 button to display the initial EZ work screen.



ATC recovery

In the event of an error during ATC (automatic tool changer) operations, follow the on-screen instructions for an easy and prompt solution.



Adaptive Feed Control(AFC)

If tool overload is detected during operation, the feed rate is controlled to prevent the tool from being damaged.



Tool management This function controls information on the tools in the tool magazine pots.



Tool load monitoring

During cutting operations, abnormal loads caused by wear and tear of the tool are detected and an alarm is triggered to prevent further damage.

	COLORE DID CONTROL	-	_	CHARD COMPANY
PROVIDE THE	COMPANY COMPANY COMPANY		distant sea	100
HI SA 2 NITURE NO. STEEDE	a a Matoka SPELIAL		A Case of Case	6.0 6.0
STRUCTURE TERMS	Lin Lin	9885 55	in 2	6.0 4.0
0 II 7	5.7 58 59	ALEXISTER OF	8.8	X 8,1
	610	1. ż	8.8	z a
NEEDERALS HEREN	STERNO R. R.	X	CIMPGaser 1	-
290RD	25ER/0 . 0.0	12		
HIL CONTERS		(Treas 9 to		de functions
			1 1	un na sa mar
		4.40		an

Thermal compensation function

A thermal error compensation function is provided as a standard feature to ensure stable cutting operations safe from potentially harmful environmental factors.

Pop-up function

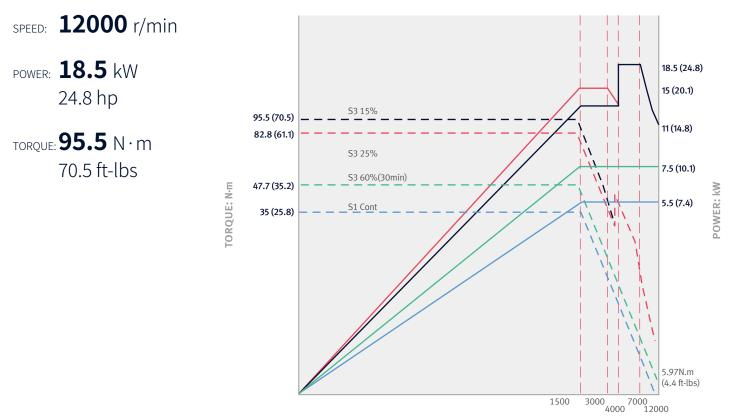
Various EZ work functions can be monitored through the pop-up window on the NC main screen. (Press the CUSTOM2 button)

- 1 Display machining program
- 2 Tool Load Monitoring
- 3 Tool management data
- 4 M code list
- 5 G code list
- 6 Tool & Workpiece count



POWER | TORQUE

Torque



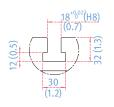
SPINDLE SPEED: r/min

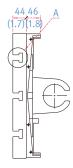


Units : mm (inch)

SVM 4100

920 (36.2)

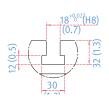


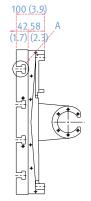


Units : mm (inch)

SVM 5100L

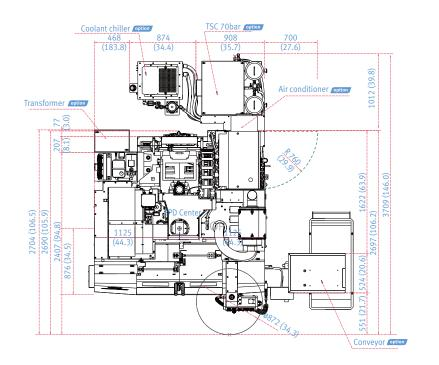


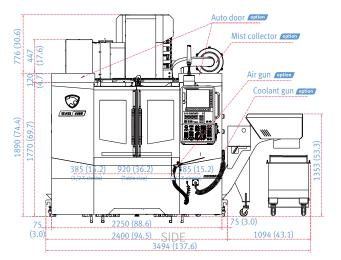




DIMENSIONS

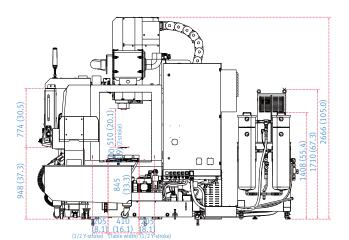
Units : mm (inch)







TOP

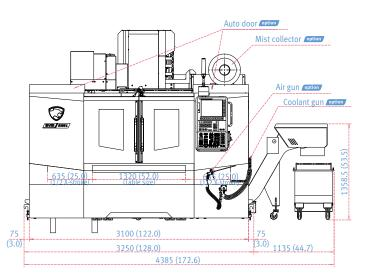


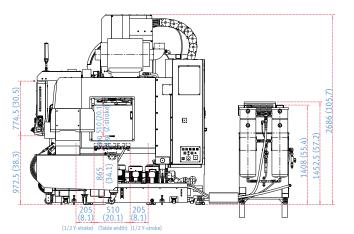
SIDE

DIMENSIONS

TSC 70bar option 1056.6 (41.6) 998 (39.3 764 (30.1) 295.4 (11.6 Coolant chiller Option ø 1289.5 (50.8) <u>Oil cooer</u> 165 (6.5) 695 (27.4) G 390 (15.4) (4031.5 (158.7) 1562 (61.5) 2211 (87.0) 2742 (108.0) 1516 (59.7) F ÷ Ϋ́ 903 (35.6) : 620 (24.4) ۰. ۰. 531 (20.9) Conveyor option







FRONT

SIDE

MACHINE SPECIFICATIONS

Description		Unit	SVM 4100	SVM 5100L	
Travels		X axis	mm (inch)	770 (30.3)	1270 (50.0)
	Travel distance	Y axis	mm (inch)	410 (16.1)	510 (20.1)
		Z axis	mm (inch)	510 (20.1)	510 (20.1)
	Distance from spindle	e nose to table top	mm (inch)	100~610 (3.9~24.0)	100~610 (3.9~24.0)
able	Table size		mm (inch)	920 x 410 (36.2 x 16.1)	1320 X 510 (52.0x 20.1)
	Table loading capacity		kg (lb)	600 (1322.8)	800 (1763.7)
	Table surface type		mm	T-SLOT (3-125 x 18H8)	T-SLOT (4-125 x 18H8)
pindle	Max. spindle speed		r/min	12000	12000
	Taper		-	ISO #40	ISO #40
	Max. spindle torque		N∙m (ft-lbs)	95.5 (70.5)	95.5 (70.5)
	Max. spindle power (S	53/continuous)	kW (Hp)	18.5/5.5 (24.8/7.4)	18.5/5.5 (24.8/7.4)
eedrates		X axis	m/min (ipm)	36 (1417.3)	36 (1417.3)
	Rapid traverse rate	Y axis	m/min (ipm)	36 (1417.3)	36 (1417.3)
		Z axis	m/min (ipm)	36 (1417.3)	36 (1417.3)
utomatic tool	Type of tool shank		-	BT 40 {CAT/ DIN}	BT 40 {CAT/ DIN}
changer	Tool storage capa.		m/min (ipm)	30	30
	Max. tool diameter	Continous	mm (inch)	80 (3.1)	80 (3.1)
		Without adjacent tools	mm (inch)	125 (4.9)	125 (4.9)
	Max. tool length		mm (inch)	300 (11.8)	300 (11.8)
	Max. tool weight		kg (lb)	6 (13.2)	6 (13.2)
	Tool selection			MEMORY RANDOM	MEMORY RANDOM
	Tool change time (Tool-to-tool)		sec	1.3	1.3
	Tool change time (Chip-to-chip)		sec	3.3	3.3
Notor	Coolant pump motor	power	kW (Hp)	1.1 (1.5)	0.4 (0.54)
ower ource	Electric power supply (rated capacity)		kVA	24.8	28.5
ource	Compressed air supply		MPa (psi)	0.54	0.54
ank capacity	Coolant tank capacity		L (gal)	240 (63.4)	380 (100.4)
lachine imensions	Height		mm (inch)	2661 (104.8)	2681 (105.6)
mensions	Length		mm (inch)	2171 (85.5)	2210 (87.0)
	Width		mm (inch)	2250 (88.6)	3100 (122.0)
	Weight		kg (lb)	3850 (8487.7)	6500 (14329.8)
Contrel	NC system		-	DN Solutions CNC D300	DN Solutions CNC D300

The DN Solutions promise, MACHINE GREATNESS, has two important meanings. The first is simple: DN Solutions makes great machines. The second is a challenge to our end-users. With a product line that is this comprehensive, accurate and reliable, we equip our customers to machine greatness. The big question: *Why should you choose DN Solutions over other options?*

Here's why…



WHAT YOU MAKE AND HOW YOU MAKE IT MATTERS—SO MAKE IT GREAT WITH DN SOLUTIONS.

UNBEATABLE MACHINES

You won't find a more comprehensive range or a better combination of value, performance and reliability anywhere else.

READILY AVAILABLE - ANYWHERE IN THE WORLD

Machining centres (including 5-axis machines), lathes, multi-tasking turning centres and mill-turn machines, and horizontal borers with best-in-class specifications are all available…ready to install.

ROBUST PRODUCT LINE

We offer an impressive range of machine models and hundreds of configurations. Whatever your machining needs and requirements, there's a DN Solutions for you.

EXPERT SERVICE

Our dedicated, experienced and knowledgeable team is totally committed to improving your productivity, growth and success.

CUSTOMER SUPPORT AND SERVICES

We're there for you whenever you need us.

We help our customers operate at maximum efficiency by providing them with a range of tried, tested and trusted services - from pre-sales consultancy to post-sales support.




FIELD SERVICES

- On-site service
- Machine installation and testing
- Scheduled preventive maintenance
- Machine repair service

PARTS SUPPLY

- Supplying a wide range of original DN Solutions spare parts
- Parts repair service



TRAINING

- Programming, machine setup and operation
- · Electrical and mechanical maintenance
- Applications engineering 18

· Supports machining methods and technology

- Responds to technical queries
- Provides technical consultancy

RESPONDING TO CUSTOMERS ANYTIME, ANYWHERE

DN Solutions Global Network

DN Solutions provides systems-based professional support services, before and after the machine tool sale, by responding quickly and efficiently to customers. By supplying spare parts, product training, field service and technical support, we provide the expert care, attention and assistance our customers expect from a market leader.



Global sales and service support network

4	Corporations	
155	Dealer networks	
51	Technical centers Technical Center, Sales Support, Service Support, Parts Support	
200	Service posts	
3	Factories	



Head Office

22F T Tower, 30, Sowol-ro 2-gil Jung-gu, Seoul, Korea, 04637 Tel +82-2-6972-0370/0350 Fax+82-2-6972-0400

DN Solutions America

19A Chapin Road, Pine Brook New Jersey 07058, United States Tel: +1-973-618-2500 Fax:+1-973-618-2501

.....

DN Solutions Europe Emdener Strasse 24, D-41540 Dormagen, Germany Tel: +49-2133-5067-100 Fax: +49-2133-5067-111

DN Solutions India

No.82, Jakkuar Village Yelahanka Hobil, Bangalore-560064 Tel: + 91-80-2205-6900 E-mail: india@dncompany.com

DN Solutions China Room 101,201,301, Building 39 Xinzhuan Highway No.258 Songjiang District China Shanghai (201612) Tel: +86 21-5445-1155 Fax: +86 21-6405-1472

Sales inquiry sales@dncompany.com

* For more details, please contact DN Solutions.

* Specifications and information contained within this catalogue may be changed without prior notice.

ver. EN 230628 SU

dn-solutions.com